

# Ecophon Master™ A

Ecophon Master<sup>TM</sup> A has an exposed grid system. Each tile is easily demountable. Suitable for open plan offices or other premises where strict demands are made on good acoustics and speech intelligibility, and where demountability is vital.



#### **SYSTEM RANGE**

40	Size, mm	600x600	1200x600	1200x1200
	Connect T15	•	•	•
	Connect T24	•	•	•
	Thickness (THK)	40	40	40
	Inst. Diagr.	M56	M56	M56

15/24







Master A tile

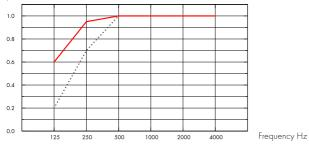
# 1

Acoustic

#### Sound Absorption:

Test results according to EN ISO 354. Classification according to EN ISO 11654, and the single value ratings for Noise Reduction Coefficient, NRC and Sound Absorption Average, SAA according to ASTM C 423.

 $\alpha_{\rm p\prime}$  Practical sound absorption coefficient



···· Master A 40 mm, 50 mm o.d.s.

- Master A 40 mm, 200 mm o.d.s.

тнк	o.d.s. mm		α <sub>p</sub> , Pr	actical soun	d absorption c	oefficient		α	Sound absorption class
mm	0.0.3. 11111	125 Hz	250 Hz	500 Hz	1000 Hz	2000 Hz	4000 Hz	₩.	
40	50	0.20	0.70	1.00	1.00	1.00	1.00	1.00	A
40	200	0.60	0.95	1.00	1.00	1.00	1.00	1.00	A

THK mm	o.d.s. mm	NRC	SAA
40	50	1.00	1.00
40	400	0.95	0.93

ТНК	AC(1.5)	D <sub>nfw</sub>	CAC dB
mm	Articulation Class, ASTM E1111, ASTM E1110	Weighted normalized flanking level difference, ISO 10848-2	Ceiling Attenuation Class, ASTM 1414, ASTM E413
40	200	28	30



#### **Indoor Air Quality**

Certificate / Label	Standard	Plant	SOOR ANR COMPO	ÉMISSIONS DANS L'AIR INTÉRIEUR
Eurofins Indoor Air Comfort®	IAC	IAC Gold	RATINED PRODUCT	
French VOC	А	A+	_	
Finnish M1	•	•		

( co.	Environm	
	Master A	

#### vironmental Footprint

Master A	3,70 (Master family EPD in conformity with ISO 14025 / EN 15804)
Master A/Plant	3,09 (Master A/Plant EPD in conformity with ISO 14025 / EN 15804)



#### Circularity

Minimum post-consumer recycled content	59%
Recyclability	Fully recyclable



#### Fire safety

	-			
	Country	Standard	Class	The glass wool core of the tiles is tested and classified as
$\times$	Europe	EN 13501-1	A2-s1,d0	non-combustible according to EN ISO 1182.



# **Humidity Resistance**

Product		According to EN 13964:2014
Standard	Class C, RH 95% and 30°C	
Plant	Class A, RH 70% and 25°C	



# Visual appearance

White Frost, nearest NCS colour sample S 0500-N, 85% light reflectance. Gloss < 1.



# Cleanability

Daily dusting and vacuum cleaning. Weekly wet wiping.



# Accessibility

The tiles are easily demountable. Minimum demounting depth according to installation diagrams.



#### Installation

Installed according to installation diagrams, installation guides and drawing aid. For information regarding minimum overall depth of system see quantity specification.



# System weight

The weight of the system (including suspension grid) should be approximately 5 kg/m<sup>2</sup>.

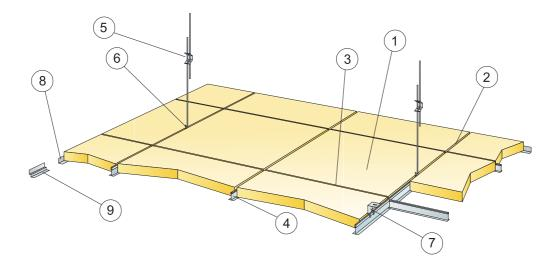


### **Mechanical properties**

See table about Max live load and Min load bearing capacity and Functional demands, Mechanical properties at www.ecophon.com.

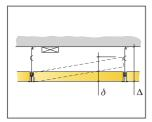


Ecophon ceiling systems are CE marked according to the European harmonized standard EN13964:2014. CE marked construction products are covered by a Declaration of Performance (DOP) which enables customers and users to easily compare performance of products available on the European market.

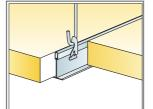


#### QUANTITY SPECIFICATION (EXCL. WASTAGE)

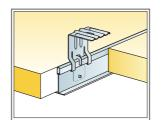
	Size, mm		
	600×600	1200×600	1200×1200
1 Master A	2,8/m²	1,4/m²	0,7/m²
2 Connect T24 Main runner, installed at 1200 mm centres [max. distance from wall 600 mm, can be extended up to 1200 mm if no live load between Main runner and wall].	0,9m/m²	0,9m/m²	0,9m/m²
3 Connect T24 Cross tee, L=1200 mm, installed at 600 mm centres	1,7m/m²	1,7m/m²	0,9m/m²
4 Connect T24 Cross tee, L=600 mm	0,9m/m²	-	
5 Connect Adjustable Hanger, installed at 1200 mm centres (max. distance from wall 600 mm)	0,7/m²	0,7/m²	0,7/m²
Connect Hanger Clip (not to be used in swimming hall environments)	0,7/m²	0,7/m²	0,7/m²
For direct installation: Connect Direct Bracket, installed at 1200 mm centres	0,7/m²	0,7/m²	0,7/m²
3 Connect Angle trim, fixed at 300 mm centres	as required	as required	as required
Connect Shadow-line trim, fixed at 300 mm centres	as required	as required	as required
$\Delta$ Min. overall depth of system, with adjustable hanger: 100 mm, with direct bracket: 50 mm	-		
$\delta$ Min. demounting depth: 170 mm, 200 mm with 1200x1200 mm		-	



See Quantity specification



Suspension with adjustable hanger and clip



Suspension with direct bracket

Size, mm 600x600	Max live load (N) 40	Min load bearing capacity (N) 160
1200x600	40	160
1200x1200	40	160

Live load/load bearing capacity

© Ecophon Group



# Ecophon Master™ B


Ecophon Master™ B tiles are bonded edge-to-edge directly to the soffit surface, creating a ceiling with a smooth appearance. The bevelled edge creates a narrow groove between each tile. For applications where the minimum possible overall depth of system is required.



#### **SYSTEM RANGE**

₽ ₽	Size, mm	600x600	1200x600
4	Direct	•	•
	Thickness (THK)	40	40
	Inst. Diagr.	M113	M113







Master B tile

# 5

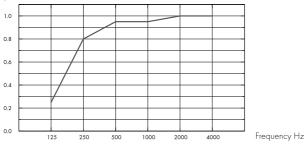
#### . ...

Acoustic

#### **Sound Absorption:**

Test results according to EN ISO 354. Classification according to EN ISO 11654, and the single value ratings for Noise Reduction Coefficient, NRC and Sound Absorption Average, SAA according to ASTM C 423.

 $lpha_{
m p}$ , Practical sound absorption coefficient



– Master B 40 mm, 43 mm o.d.s.

тнк	o.d.s. mm		$lpha_{ m p}$ , Practical sound absorption coefficient						Sound absorption class
mm	0.0.3. 1111	125 Hz	250 Hz	500 Hz	1000 Hz	2000 Hz	4000 Hz	$\alpha_{w}$	
40	43	0.25	0.80	0.95	0.95	1.00	1.00	1.00	A

THK mm	o.d.s. mm	NRC	SAA
40	43	0.95	0.95



#### Indoor Air Quality

Certificate / Label	Standard	Plant	Emissions dans L'AIR INTÉRIEUR
Eurofins Indoor Air Comfort®	IAC	IAC Gold	
French VOC	А	A+	
Finnish M1	•	•	



### **Environmental Footprint**

	Kg CO2 equiv/m <sup>2</sup>
Master B	7,30 (Master family EPD in conformity with ISO 14025 / EN 15804)
Master B/Plant	4,90(Master B/Plant EPD in conformity with ISO 14025 / EN 15804)



#### Circularity

Minimum post-consumer recycled content	59%
Recyclability	Fully recyclable



#### **Fire safety**

		/		
	Country	Standard	Class	The glass wool core of the tiles is tested and classified as non-combustible according to EN ISO 1182.
$\times$	Europe	EN 13501-1	A2-s1,d0	



#### **Humidity Resistance**

Product		According to EN 13964:2014
Standard	Class C, RH 95% and 30°C	•
Plant	Class A, RH 70% and 25°C	-



#### **Visual appearance**

White Frost, nearest NCS colour sample S 0500-N, 85% light reflectance. Gloss < 1.



#### **Cleanability**

Daily dusting and vacuum cleaning. Weekly wet wiping.



# Accessibility

The tiles are not demountable



#### Installation

Installed according to installation diagrams, installation guides and drawing aid. For information regarding minimum overall depth of system see quantity specification. Rendered surfaces must have sufficient strength to be able to carry the load imposed by the tiles. If doubts, test gluing should be carried out. The surface should always be dry and clean. For best result the surface should be even.



#### System weight

The weight of the system should be approximately  $5 \text{ kg/m}^2$ .



#### **Mechanical properties**

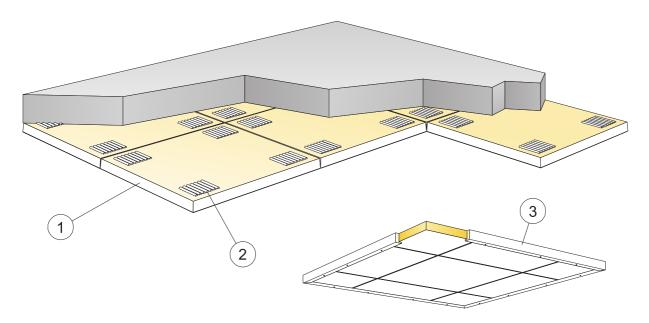
Additional live load has to be fixed to the soffit.



CE

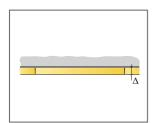
Ecophon ceiling systems are CE marked according to the European harmonized standard EN13964:2014. CE marked construction products are covered by a Declaration of Performance (DOP) which enables customers and users to easily compare performance of products available on the European market.

# INSTALLATION DIAGRAM (M113) FOR ECOPHON MASTER B, USING CONNECT ABSORBER GLUE

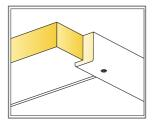


# © Ecophon Group

	Size, mm	
	600×600	1200×600
Master B	2,8/m²	1,4/m²
Connect Absorber glue (0,25 1/m² - 0,4 1/m² depending on installation conditions)	as required	as required
Use Connect Notched spatula to apply the glue.	-	-
When installing floating ceilings: Connect Wood trim, L=3000, fixed at 500 mm centres	as required	as required
$\Delta$ Min. overall depth of system: 43 mm	-	-
$\delta$ Min. demounting depth: The system is not demountable		-
Visible edges should be painted	-	



See Quantity specification




Wood trim for floating installation




# Ecophon Master™ Ds

Ecophon Master<sup>™</sup> Ds has a concealed grid and symmetrical edge design, allowing for easy assembly, and integration of light fittings and ventilation. For applications where a suspended ceiling with a concealed grid is required, but individual tiles must be easily demountable.



#### **SYSTEM RANGE**

Size, mm	600×600		
T24	•		
Thickness (THK)	40		
Inst. Diagr.	M236, M242		







Master Ds tile

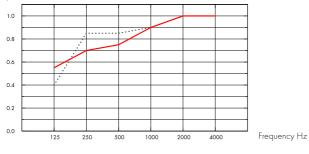


# Acoustic

#### Sound Absorption:

Test results according to EN ISO 354. Classification according to EN ISO 11654, and the single value ratings for Noise Reduction Coefficient, NRC and Sound Absorption Average, SAA according to ASTM C 423.

 $lpha_{
m p\prime}$  Practical sound absorption coefficient



···· Master Ds 40 mm, 95 mm o.d.s.

- Master Ds 40 mm, 200 mm o.d.s.

тнк	o.d.s. mm	$lpha_{ m p'}$ Practical sound absorption coefficient							Sound absorption class
mm		125 Hz	250 Hz	500 Hz	1000 Hz	2000 Hz	4000 Hz	$\alpha_{w}$	
40	95	0.40	0.85	0.85	0.90	1.00	1.00	0.90	A
40	200	0.55	0.70	0.75	0.90	1.00	1.00	0.90	A

THK mm	o.d.s. mm	NRC	SAA
40	95	0.90	0.91
40	400	0.85	0.86

THK	AC(1.5)	D <sub>nfw</sub>	CAC dB
mm		Weighted normalized flanking level difference, ISO 10848-2	Ceiling Attenuation Class, ASTM 1414, ASTM E413
40	200	31	33



#### **Indoor Air Quality**

Certificate / Label	Standard	Plant	SOOR AIR COALE	ÉMISSIONS DANS L'AIR INTÉRIEUR"
Eurofins Indoor Air Comfort®	IAC	IAC Gold	CR BOLD PROBLE	
French VOC	А	A+	-	
Finnish M1	•	•		

C0.	Environm	Environmental Footprint					
		Kg CO2 equiv/m <sup>2</sup>					
	Master Ds	7,10 (Master family EPD in conformity with ISO 14025 / EN 15804)					
	Master Ds/Plant	4,90 (Master Ds/Plant EPD in conformity with ISO 14025 / EN 15804)					



#### Circularity

Minimum post-consumer recycled content	63%
Recyclability	Fully recyclable



#### Fire safety

	Country	Standard	Class	The glass wool core of the tiles is tested and cla
$\times$	Europe	EN 13501-1	A2-s1,d0	non-combustible according to EN ISO 1182.



# **Humidity Resistance**

Product		According to EN 13964:2014
Standard	Class C, RH 95% and 30°C	_
Plant	Class A, RH 70% and 25°C	_



# Visual appearance

White Frost, nearest NCS colour sample S 0500-N, 85% light reflectance. Gloss < 1.



# Cleanability

Daily dusting and vacuum cleaning. Weekly wet wiping.



# Accessibility

The tiles are easily demountable. Minimum demounting depth according to installation diagrams.



#### Installation

Installed according to installation diagrams, installation guides and drawing aid. For information regarding minimum overall depth of system see quantity specification. The systems are not recommended for small rooms (approximately 2x2 m2). Ceilings with a large amount of integrations require careful planning, design and installation.



#### System weight

The weight of the system (including suspension grid) should be approximately 6 kg/m².



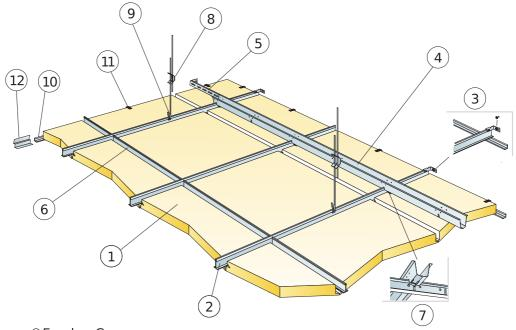
#### **Mechanical properties**

See table about Max live load and Min load bearing capacity and Functional demands, Mechanical properties at www.ecophon.com.

and classified as



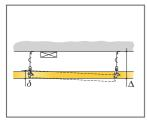
Ecophon ceiling systems are CE marked according to the European harmonized standard EN13964:2014. CE marked construction products are covered by a Declaration of Performance (DOP) which enables customers and users to easily compare performance of products available on the European market.



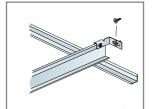
© Ecophon Group

#### QUANTITY SPECIFICATION (EXCL. WASTAGE)

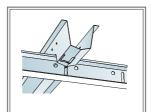
		Size, mm
		600x600
1	Master Ds	2,8/m²
2	Connect T24 Main Runner HD, installed at 600 mm centres	1,7m/m²
3	Connect Wall Bracket for T-profiles	1/suspended row of Main runner
4	Connect Space Bar, installed at 1.500 mm centres (max. distance from wall 300 mm)	0,7m/m²
5	Connect Wall Bracket, L=700 mm, for Connect Space Bar	1/row of Space bar
6	Connect T24 Cross Tee, L=600 mm	2/row of Main runner
7	Connect Space Bar Winch, installed one per joint Connect Main Runner/Connect Space Bar	1,4/m²
8	Connect Adjustable Hanger, installed at 1200 mm centres (max. distance from wall 600 mm)	0,7/m <sup>2</sup>
9	Connect Hanger Clip (not to be used in swimming hall environments)	0,7/m²
10	Connect Angle Trim, fixed at 300 mm centres	as required
11	Connect Perimeter tile clip 40	1/300-400mm on any cut edge
12	Connect Shadow-line Trim, fixed at 200 mm centres	as required
	$\Delta$ Min. overall depth of system: 140 mm	
	$\delta$ Min. demounting depth: 50 mm	
	For luminaire integration in panels use Connect Bridging	




See Quantity specification

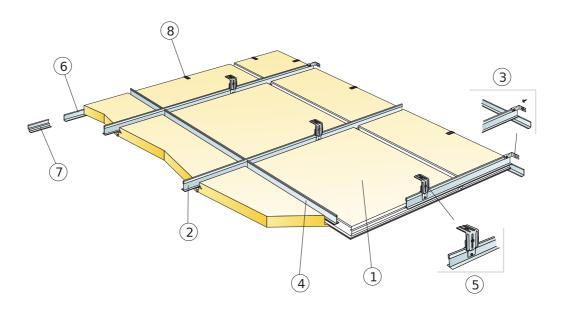


Connect Wall bracket for T-profiles



Connection between profiles with space bar winch

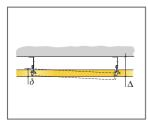




#### © Ecophon Group

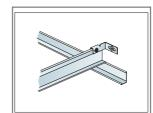
#### QUANTITY SPECIFICATION (EXCL. WASTAGE)

		Size, mm
		600x600
1	Master Ds	2,8/m <sup>2</sup>
2	Connect T24 Main Runner HD, installed at 600 mm centres	1,7m/m <sup>2</sup>
3	Connect Wall Bracket for T-profiles	1/suspended row of Main runner
4	Connect T24 Cross Tee, L=600 mm	2/row of Main runner
5	Connect Adjust direct bracket, installed at 1500 mm centres	1,1/m <sup>2</sup>
6	Connect Angle Trim, fixed at 300 mm centres	as required
7	Connect Shadow-line trim, fixed at 300 mm centres	as required
8	Connect Perimeter tile clip 40	1/300-400mm on any cut edge
	$\Delta$ Min. overall depth of system: 95 mm	
	$\delta$ Min. demounting depth: 50 mm	



See Quantity specification

Suspension with direct bracket




Profiles are fixed against the wall





# Ecophon Master<sup>™</sup> E

Ecophon Master<sup>TM</sup> E has a recessed visible grid and a tegular edge design, creating a ceiling with a shadow effect that accentuates each tile and partially conceals the grid system. Suitable for open plan offices or other premises where strict demands are made on good acoustics.



#### SYSTEM RANGE

1 <u>5</u>	Size, mm	600x600	1200x600	1200x1200
	Connect T24	•	•	•
	Thickness (THK)	40	40	40
	Inst. Diagr.	M58	M58	M58





Master E tile

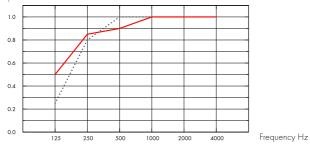
#### Acoustic

#### Sound Absorption:

Test results according to EN ISO 354. Classification according to EN ISO 11654, and the single value ratings for Noise Reduction Coefficient, NRC and Sound Absorption Average, SAA according to ASTM C 423.

Master E system

 $lpha_{
m p}$ , Practical sound absorption coefficient



···· Master E 40 mm, 60 mm o.d.s.

– Master E 40 mm, 200 mm o.d.s.

тнк	o.d.s. mm	$lpha_{ m p'}$ Practical sound absorption coefficient						α	Sound absorption class
mm	0.0.3. 1111	125 Hz	250 Hz	500 Hz	1000 Hz	2000 Hz	4000 Hz	₩.	
40	60	0.25	0.80	1.00	1.00	1.00	1.00	1.00	A
40	200	0.50	0.85	0.90	1.00	1.00	1.00	1.00	A

THK mm	o.d.s. mm	NRC	SAA
40	60	1.00	0.98
40	200	0.95	0.93
40	400	0.90	0.89

ТН	AC(1.5)	D <sub>nfw</sub>	CAC dB
mr		Weighted normalized flanking level difference, ISO 10848-2	Ceiling Attenuation Class, ASTM 1414, ASTM E413
40	200	29	31



#### Indoor Air Quality

Certificate / Label	Standard	Plant	EMBSIONS DANS L'AIR INTÉRIEUR
Eurofins Indoor Air Comfort®	IAC	IAC Gold	
French VOC	А	A+	
Finnish M1	•	•	

C02	Environmental Footprint				
		Kg CO2 equiv/m²			
	Master E	6,10 (Master family EPD in conformity with ISO 14025 / EN 15804)			
	Master E/Plant	4,15 (Master E/Plant EPD in conformity with ISO 14025 / EN 15804)			



#### Circularity

Minimum post-consumer recycled content	61%
Recyclability	Fully recyclable



#### Fire safety

	Country	Standard	Class	The glass wool core of the tiles is tested and classified as
$\times$	Europe	EN 13501-1	A2-s1,d0	non-combustible according to EN ISO 1182.



# **Humidity Resistance**

Product		According to EN 13964:2014
Standard	Class C, RH 95% and 30°C	
Plant	Class A, RH 70% and 25°C	



# Visual appearance

White Frost, nearest NCS colour sample S 0500-N, 85% light reflectance. Gloss < 1.



# Cleanability

Daily dusting and vacuum cleaning. Weekly wet wiping.



# Accessibility

The tiles are easily demountable. Minimum demounting depth according to installation diagrams.



#### Installation

Installed according to installation diagrams, installation guides and drawing aid. For information regarding minimum overall depth of system see quantity specification.



#### System weight

The weight of the system (including suspension grid) should be approximately 5 kg/m<sup>2</sup>.

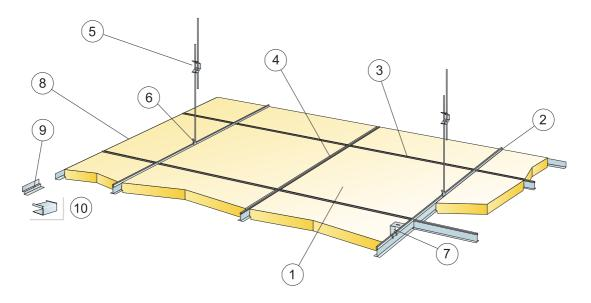


### **Mechanical properties**

See table about Max live load and Min load bearing capacity and Functional demands, Mechanical properties at www.ecophon.com.

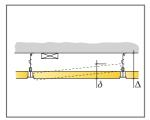


Ecophon ceiling systems are CE marked according to the European harmonized standard EN13964:2014. CE marked construction products are covered by a Declaration of Performance (DOP) which enables customers and users to easily compare performance of products available on the European market.



# © Ecophon Group

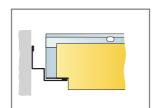
		Size, mm	Size, mm		
		600x600	1200x600	1200x1200	
1 Master E		2,8/m²	1,4/m²	0,7/m²	
<ol> <li>Connect T24 or T15 Main runner, installed at 1 live load between Main runner and wall).</li> </ol>	200 mm centres (max. distance from wall 600 mm, can be extended up to 1200 mm if no	0,9m/m²	0,9m/m²	0,9m/m²	
3 Connect T24 or T15 Cross tee, L=1200 mm		1,7m/m²	1,7m/m²	0,9m/m²	
4 Connect T24 or T15 Cross tee, L=600 mm		0,9m/m²			
5 Connect Adjustable Hanger, installed at 1200 r	nm centres (max. distance from wall 600 mm)	0,7/m²	0,7/m²	0,7/m²	
6 Connect Hanger Clip (not to be used in swimmi	ng hall environments)	0,7/m²	0,7/m²	0,7/m²	
7 For direct installation: Connect Direct Bracket, in:	talled at 1 200 mm centres	0,7/m²	0,7/m²	0,7/m²	
8 Connect Angle trim, fixed at 300 mm centres		as required	as required	as required	
9 Connect Shadow-line trim, fixed at 300 mm cen	res	as required	as required	as required	
10 Connect E-plug (for Shadow-line trim)		as required	as required	as required	
$\Delta$ Min. overall depth of system, with adjustable I	anger: 110 mm, with direct bracket: 60 mm	-			
$\delta$ Min. demounting depth: 170 mm			-		



QUANTITY SPECIFICATION (EXCL. WASTAGE)

See Quantity specification

Cutting tool E



 
 Size, mm
 Max live load (N)
 Min load bearing capacity (N)

 600x600
 40
 160

 1200x600
 40
 160

 1200x1200
 40
 160


Live load/load bearing capacity

Tegular rebate with shadow-line trim.



# Ecophon Master<sup>™</sup> Eg

Ecophon Master<sup>™</sup> Eg is a unique system that conceals the supporting tile edges, creating a distinctive floating appearance. Make an individual design with different panel sizes. Four supporting edges, makes it easy to install and demount. Suitable for open-plan offices or other premises where strict demands are made on good acoustics. Patent-pending system.



#### SYSTEM RANGE



Size, mm	600x600	1200x600	1200x1200	XL 2400x600
T24	•	•	•	•
Thickness (THK)	40	40	40	40
Inst. Diagr.	M498, M500	M498, M499, M500	M498	M500



Master Eg system with matt black Connect grid

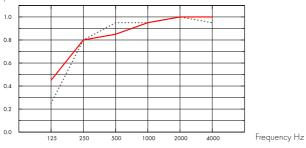


### Acoustic

#### **Sound Absorption:**

Test results according to EN ISO 354. Classification according to EN ISO 11654.

 $lpha_{
m p\prime}$  Practical sound absorption coefficient



- ···· Master Eg 40 mm, 80 mm o.d.s.
- Master Eg 40 mm, 200 mm o.d.s.

THK mm	o.d.s. mm	$lpha_{ m p}$ , Practical sound absorption coefficient					α	Sound absorption class	
		125 Hz	250 Hz	500 Hz	1000 Hz	2000 Hz	4000 Hz	₩.	Sound absorption class
40	80	0.25	0.80	0.95	0.95	1.00	0.95	1.00	A
40	200	0.45	0.80	0.85	0.95	1.00	1.00	0.95	A

ТНК	AC(1.5)
mm	Articulation Class, ASTM E1111, ASTM E1110
40	200



#### **Indoor Air Quality**

Certificate / Label		ÉMISSIONS DANS L'AIR INTÉRIEUR
Eurofins Indoor Air Comfort®	IAC	
French VOC	А	
Finnish M1	•	



#### **Environmental Footprint**

Kg CO2 equiv/m²: 6,10 From EPD in conformity with ISO 14025 / EN 15804



### Circularity

Fully recyclable.



#### Fire safety

Country	Standard	Class	The g
Europe	EN 13501-1	A2-s1,d0	non-c

The glass wool core of the tiles is tested and classified as non-combustible according to EN ISO 1182.



#### Accessibility

The tiles are easily demountable. Minimum demounting depth according to installation diagrams.



#### Installation

Installed according to installation diagrams, installation guides and drawing aid. For information regarding minimum overall depth of system see quantity specification.



#### **Humidity Resistance**

Class C, relative humidity 95% and 30°C, according to EN 13964:2014



#### Visual appearance

White Frost, nearest NCS colour sample S 0500-N, 85% light reflectance. Gloss < 1.



#### Cleanability

Daily dusting and vacuum cleaning. Weekly wet wiping.



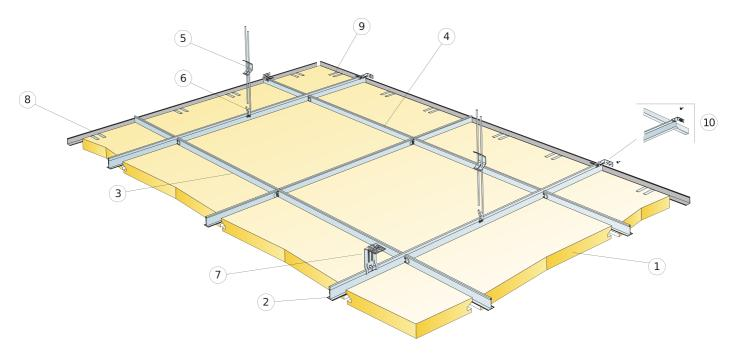
### **Mechanical properties**

See table about Max live load and Min load bearing capacity and Functional demands, Mechanical properties at www.ecophon.com.



# CE

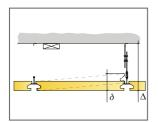
Ecophon ceiling systems are CE marked according to the European harmonized standard EN13964:2014. CE marked construction products are covered by a Declaration of Performance (DOP) which enables customers and users to easily compare performance of products available on the European market.



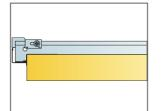
© Ecophon Group

QUANTITY SPECIFICATION (EXCL. WASTAGE)	

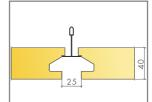
		Size, mm	Size, mm		
		600×600	1200x600	1200×1200	
1	Master Eg	2,8/m²	1,4/m²	0,7/m²	
2	Connect T24 Main runner, installed at 1200 mm centres (max. distance from wall 600 mm)	0,9m/m²	0,9m/m²	0,9m/m²	
3	Connect T24 Cross tee, L=1200 mm	1,7m/m²	1,7m/m²	0,9m/m²	
4	Connect T24 Cross tee, L=600 mm	0,9m/m²	-		
5	Connect Adjustable Hanger, installed at 1200 mm centres (max. distance from wall 600 mm)	0,7/m²	0,7/m²	0,7/m²	
ò	Connect Hanger Clip (not to be used in swimming hall environments)	0,7/m²	0,7/m²	0,7/m²	
7	For direct installation: Connect Direct Bracket, installed at 1200 mm centres	0,7/m²	0,7/m²	0,7/m²	
3	Connect Angle trim, fixed at 300 mm centres	as required	as required	as required	
>	Connect Support clip DG25	1/300-400mm	on any cut edge		
10	Connect Wall Bracket for T-profiles	1/suspended ro	w of Main runner		
	$\Delta$ Min. overall depth of system, with adjustable hanger: 130 mm, with direct bracket: 80 mm		-		
	$\delta$ Min. demounting depth: 170 mm, 180mm with 1200x1200		-		
	For luminaire integration in panels use Connect Bridging		-		



See Quantity specification



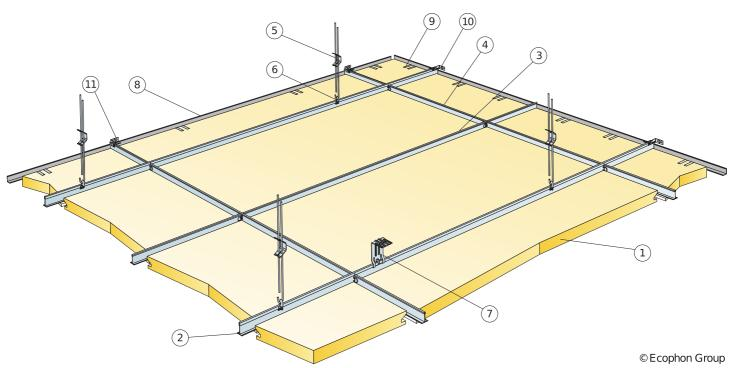
Straight cut edge with support clip. T-profiles resting on Angle trim.



Lay in panel with edge design for floating ceiling appearance

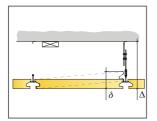
Size, mm	Max live load (N)	Min load bearing capacity (N)
600x600	40	160
1200x600	40	160
1200x1200	40	160

INSTALLATION DIAGRAM (M499) FOR ECOPHON MASTER EG

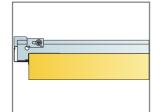


QUANTITY SPECIFICATION (EXCL. WASTAGE)

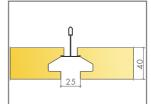
	Size, mm
	1200x600
Master Eg	1,4/m²
Connect T24 Main runner, installed at 1200 mm centres (max. distance from wall 600 mm)	0,9m/m²
Connect T24 Cross tee, L=1 200 mm	0,85m/m²
Connect T24 Cross tee, L=1 200 mm	0,85m/m²
Connect Adjustable Hanger, installed at 1200 mm centres (max. distance from wall 600 mm)	0,7/m²
Connect Hanger Clip (not to be used in swimming hall environments)	0,7/m²
For direct installation: Connect Direct Bracket, installed at 1200 mm centres	0,7/m²
Connect Angle trim, fixed at 300 mm centres	as required
Connect Support clip DG25	1/300-400mm on any cut edge
Connect Wall Bracket for Main runners	1/suspended row of Main runner
Connect Wall Bracket for Cross tees	1/row of cross tee
$\Delta$ Min. overall depth of system, with adjustable hanger: 130 mm, with direct bracket: 80 mm	
$\delta$ Min. demounting depth: 170 mm	
For luminaire integration in panels use Connect Bridging	
	Connect T24 Main runner, installed at 1200 mm centres (max. distance from wall 600 mm)         Connect T24 Cross tee, L=1200 mm         Connect T24 Cross tee, L=1200 mm         Connect Adjustable Hanger, installed at 1200 mm centres (max. distance from wall 600 mm)         Connect Hanger Clip (not to be used in swimming hall environments)         For direct installation: Connect Direct Bracket, installed at 1200 mm centres         Connect Angle trim, fixed at 300 mm centres         Connect Support clip DG25         Connect Wall Bracket for Main runners         Connect Wall Bracket for Cross tees         Δ Min. overall depth of system, with adjustable hanger: 130 mm, with direct bracket: 80 mm         δ Min. demounting depth: 170 mm



See Quantity specification

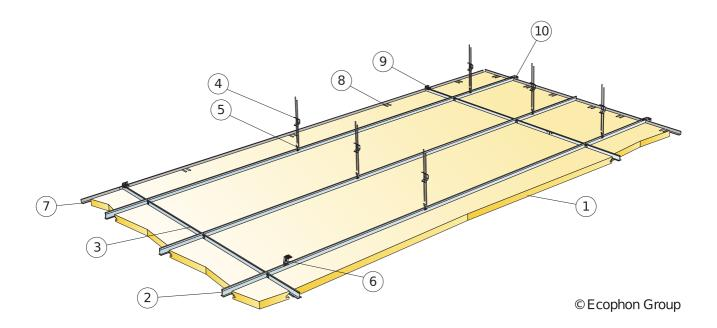


Straight cut edge with support clip. T-profiles resting on Angle trim.



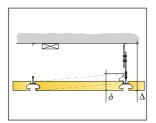
Lay in panel with edge design for floating ceiling appearance



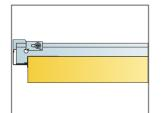


#### QUANTITY SPECIFICATION (EXCL. WASTAGE)

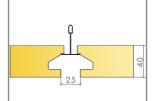
	Size, mm		
	600x600	1200x600	2400×600
1 Master Eg	2,8/m²	1,4/m²	0,7/m²
2 Connect T24 Main runner, installed at 600 mm centres (max. distance from wall 600 mm)	1,7m/m²	1,7m/m²	1,7m/m²
3 Connect T24 Cross tee, L=600 mm	1,7m/m²	0,9m/m²	0,45m/m²
4 Connect Adjustable Hanger, installed at 1500 mm centres (max. distance from wall 600 mm)	1,1/m <sup>2</sup>	1,1/m <sup>2</sup>	1,1/m²
5 Connect Hanger Clip (not to be used in swimming hall environments)	1,1/m²	1,1/m²	
6 For direct installation: Connect Direct Bracket, installed at 1500 mm centres	1,1/m²	1,1/m²	1,1/m²
7 Connect Angle trim, fixed at 300 mm centres	as required	as required	as required
8 Connect Support clip DG25	2/500-600mm on any cut edge	2/500-600mm on any cut edge	1/500-600mm on any cut edge
9 Connect Wall Bracket for Cross tees	0,25/row of cross tee	0,5/row of cross tee	1/row of cross tee
10 Connect Wall Bracket for Main runners	1/second row of Main runner		
$\Delta$ Min. overall depth of system, with adjustable hanger: 130 mm, with direct bracket: 80 mm			
$\delta$ Min. demounting depth: 170 mm			
For luminaire integration in panels use Connect Bridging			



See Quantity specification



Straight cut edge with support clip. T-profiles resting on Angle trim.



Lay in panel with edge design for floating ceiling appearance

Size, mm 600x600	Max live load (N) 40	Min load bearing capacity (N) 160
1200x600	40	160
2400x600	40	160



# Ecophon Master<sup>™</sup> F

Ecophon Master<sup>™</sup> F is installed directly to an existing plaster ceiling, boarding, battens or concrete to create a ceiling with a smooth appearance. Suitable for schools, open plan offices or other premises where strict demands are made on good acoustics.



#### **SYSTEM RANGE**

₽ ₽	Size, mm	600x600	1200x600
4	Direct	•	•
	Thickness (THK)	40	40
	Inst. Diagr.	M52	M52





Master F system

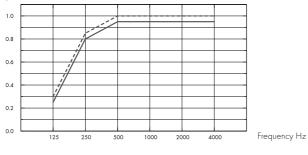


Acoustic

#### **Sound Absorption:**

Test results according to EN ISO 354. Classification according to EN ISO 11654, and the single value ratings for Noise Reduction Coefficient, NRC and Sound Absorption Average, SAA according to ASTM C 423.

 $lpha_{
m p}$ , Practical sound absorption coefficient



and grove

- Master F 40 mm, 40 mm o.d.s.
- --- Master F 40 mm, 60 mm o.d.s.

M1>

тнк	o.d.s. mm	$lpha_{ m p}$ , Practical sound absorption coefficient						α	Sound absorption class
mm	0.0.3. 1111	125 Hz	250 Hz	500 Hz	1000 Hz	2000 Hz	4000 Hz	u. <sub>₩</sub>	
40	40	0.25	0.80	0.95	0.95	0.95	0.95	0.95	A
40	60	0.30	0.85	1.00	1.00	1.00	1.00	1.00	A



#### **Indoor Air Quality**

Certificate / Label	Standard	Plant	SOOR NR COALED	
Eurofins Indoor Air Comfort®	IAC	IAC Gold	CRATICIED PRODUCT	
French VOC	А	A+	_	
Finnish M1	•	•		



#### **Environmental Footprint**

	Kg CO2 equiv/m <sup>2</sup>
Master F	7,30 (Master family EPD in conformity with ISO 14025 / EN 15804)
Master F/Plant	4,89 (Master F/Plant EPD in conformity with ISO 14025 / EN 15804)



#### **Circularity**

Minimum post-consumer recycled content	63%
Recyclability	Fully recyclable



#### **Fire safety**

		/		
	Country	Standard	Class	The glass wool core of the tiles is tested and classified as
$\times$	Europe	EN 13501-1	A2-s1,d0	non-combustible according to EN ISO 1182.





#### Visual appearance

White Frost, nearest NCS colour sample S 0500-N, 85% light reflectance. Gloss < 1.



#### Cleanability

Daily dusting and vacuum cleaning. Weekly wet wiping.



# Accessibility

The tiles are not demountable.



#### Installation

Installed according to installation diagrams, installation guides and drawing aid. For information regarding minimum overall depth of system see quantity specification. For best result the surface should be even, however an acceptable result could be achieved on slightly uneven surfaces. If very uneven surfaces – installation of furring (evenly spaced timber battens) as the substrate for the tiles is recommended.



#### System weight

The weight of the system should be approximately  $5 \text{ kg/m}^2$ .



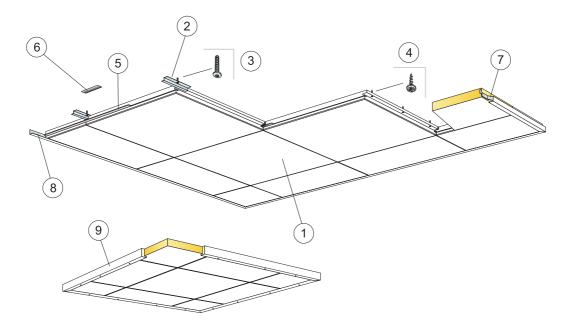
# **Mechanical properties**

Additional live load has to be fixed to the soffit.



# CE

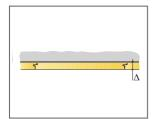
Ecophon ceiling systems are CE marked according to the European harmonized standard EN13964:2014. CE marked construction products are covered by a Declaration of Performance (DOP) which enables customers and users to easily compare performance of products available on the European market.



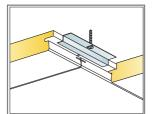
#### QUANTITY SPECIFICATION (EXCL. WASTAGE)

# © Ecophon Group

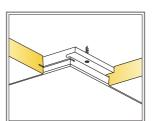
	Size, mm	
	600×600	1200x600
1 Master F	2,8/m²	1,4/m²
2 Connect Direct fixing plate F 0152, installed at 600 mm centres (for use in concrete)	2,8/m²	2,8/m²
3 Connect Anchor screw, installed at 600 mm centres [for use in concrete]	2,8/m²	2,8/m²
4 Connect Installation screw MVL (for use in plasterboard or timber)	8,3/m²	7/m²
Connect Spline F, L=600 mm. Must be used in Sweden, Denmark, Norway and Finland at fireclass 'Tändskyddande beklädnad'	2,8/m²	1,4/m <sup>2</sup>
> Connect Spline, L=150 mm	2,8/m²	1,4/m²
7 Connect Wall spring spacer	1/panel in the last row	2/panel in the last row
3 Connect Angle trim, fixed at 300 mm centres	as required	as required
When installing floating ceilings: Connect Wood trim, L=3000, fixed at 500 mm centres	as required	as required
$\Delta$ Min. overall depth of system: 40 mm		-
$\delta$ Min. demounting depth: The system is not demountable	-	-



See Quantity specification



Installation in concrete



Installation in plasterboard or timber



# Ecophon Master<sup>™</sup> SQ

Ecophon Master™ SQ has bonded tiles directly to the soffit surface. Installed with a gap between each tile the result is a ceiling with a smooth appearance. Suitable for schools, open plan offices or other premises where strict demands are made on good acoustics.



#### **SYSTEM RANGE**

1	Size, mm	600x600	1200x600	
	Direct	•	•	
	Thickness (THK)	40	40	
	Inst. Diagr.	M106	M106	







Master SQ tile

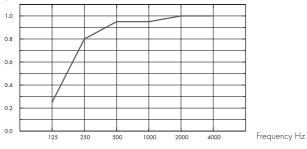


# Acoustic

#### Sound Absorption:

Test results according to EN ISO 354. Classification according to EN ISO 11654.

 $lpha_{
m p}$ , Practical sound absorption coefficient



- Master SQ 40 mm, 43 mm o.d.s.

THK mm	o.d.s. mm	$lpha_{ m p}$ , Practical sound absorption coefficient						α	Sound absorption class	
		125 Hz	250 Hz	500 Hz	1000 Hz	2000 Hz	4000 Hz		oothid absorption class	
40	43	0.25	0.80	0.95	0.95	1.00	1.00	1.00	A	



# Indoor Air Quality

Certificate / Label	Standard	Plant
Eurofins Indoor Air Comfort®	IAC	IAC Gold
French VOC	A	A+
Finnish M 1	•	•



#### **Environmental Footprint**

	⟨g CO₂ equiv/m²					
Master	7,20 (Master family EPD in conformity with ISO					
SQ	14025 / EN 15804)					
Master	5,00 (Master SQ/Plant EPD in conformity with					
SQ/Plant	ISO 14025 / EN 15804)					



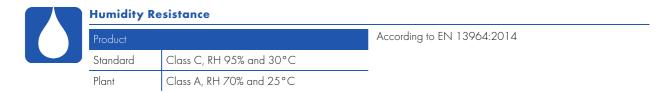
### Circularity

Minimum post-consumer recycled content	59%
Recyclability	Fully recyclable



#### Fire safety

	Country	Standard	Class	The glass wool core of the tiles is tested and classified as
$\times$	Europe	en 13501-1	A2-s1,d0	non-combustible according to EN ISO 1182.





#### Visual appearance

White Frost, nearest NCS colour sample S 0500-N, 85% light reflectance. Gloss < 1.



#### Cleanability

Daily dusting and vacuum cleaning. Weekly wet wiping.



# Accessibility

The tiles are not demountable.



#### Installation

Installed according to installation diagrams, installation guides and drawing aid. For information regarding minimum overall depth of system see quantity specification. Rendered surfaces must have sufficient strength to be able to carry the load imposed by the tiles. If doubts, test gluing should be carried out. The surface should always be dry and clean. For best result the surface should be even, however an acceptable result could be achieved on slightly uneven surfaces.



#### System weight

The weight of the system should be approximately 5 kg/m<sup>2</sup>.



# **Mechanical properties**

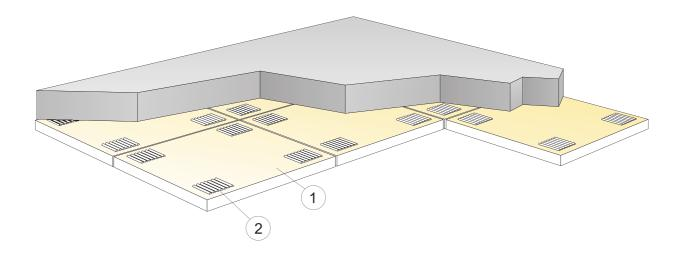
Additional live load has to be fixed to the soffit.



# CE

Ecophon ceiling systems are CE marked according to the European harmonized standard EN13964:2014. CE marked construction products are covered by a Declaration of Performance (DOP) which enables customers and users to easily compare performance of products available on the European market.

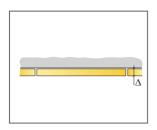
INSTALLATION DIAGRAM (M106) FOR ECOPHON MASTER SQ, USING CONNECT ABSORBER GLUE

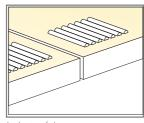


# © Ecophon Group

#### QUANTITY SPECIFICATION (EXCL. WASTAGE)

	Size, mm	Size, mm	
	600×600	1200x600	
Q	2,8/m²	1,4/m²	
Absorber glue [0,25 1/m² - 0,4 1/m² depending on installation conditions]	as required	as required	
nect Notched spatula to apply the glue.	-		
verall depth of system: 43 mm	-		
emounting depth: The system is not demountable	-		
lges should be painted	-		
Nodule size 600x600 (592x592), 1200x600 (1192x592)		-	
	Absorber glue [0,25 l/m² - 0,4 l/m² depending on installation conditions] ect Natched spatula to apply the glue. erall depth of system: 43 mm mounting depth: The system is not demountable ges should be painted	Absorber glue (0,25 l/m² - 0,4 l/m² depending on installation conditions)     as required       ect Notched spatula to apply the glue.     .       erall depth of system: 43 mm     .       mounting depth: The system is not demountable     .       gs should be painted     .	





Application of glue



# Ecophon Master<sup>™</sup> Rigid A

Ecophon Master<sup>™</sup> Rigid A has an exposed grid system. Each tile is secured in the grid by clips and is fully demountable. The surface is a reinforced sandwich construction. Used together with Ecophon Extra Bass, optimal acoustics are achieved.



#### **SYSTEM RANGE**

Size, mm	600x600	1200x600	XL 1600x600	XL 1 800x600	XL 2000x600	XL 2400x600
ExtraBass	•	•				
T24	•	•	•	•	•	•
Thickness (THK)	20	20	20	20	20	20
Inst. Diagr.	M316EB	M316EB	M333	M333	M333	M333





Section of Master Rigid A system with Connect T24

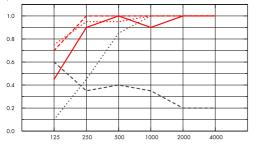


#### Acoustic

#### **Sound Absorption:**

Test results according to EN ISO 354. Classification according to EN ISO 11654.

 $lpha_{
m p}$ , Practical sound absorption coefficient



- ···· Master Rigid A 20 mm, 50 mm o.d.s.
- Master Rigid A 20 mm, 200 mm o.d.s.
- --- Master Rigid A 20 mm + Extra Bass 50 mm, 200 mm o.d.s.
- ···· Master Rigid A 20 mm + 2xExtra Bass 100 mm, 200 mm o.d.s.
- --- Master Rigid A gamma 20 mm, 200 mm o.d.s.

Frequency Hz

	ТНК	o.d.s. mm		$lpha_{p'}$ Pra	ctical soun	d absorption	coefficient		α	Sound absorption class
	mm	0.0.5. 1111	125 Hz	250 Hz	500 Hz	1000 Hz	2000 Hz	4000 Hz	₩.	Sound absorption class
-	20	50	0.10	0.45	0.85	1.00	1.00	1.00	0.75	С
-	20	200	0.45	0.90	1.00	0.90	1.00	1.00	1.00	A
+ Extra Bass	70	200	0.70	1.00	1.00	1.00	1.00	1.00	1.00	A
+ 2xExtra Bass,	120	200	0.75	0.95	0.95	1.00	1.00	1.00	1.00	A
gamma	20	200	0.60	0.35	0.40	0.35	0.20	0.20	0.30	D

THK mm	o.d.s. mm	NRC	SAA
20	50	0.80	0.83
20	200	0.95	0.93
70	200	1.00	1.00
20	200	0.35	0.33



## **Indoor Air Quality**

Certificate / Label	Standard	Plant
Eurofins Indoor Air Comfort®	IAC	IAC Gold
French VOC	А	A+
Finnish M1	•	•





#### **Environmental Footprint**

	Kg CO2 equiv/m <sup>2</sup>
Master Rigid A	2,95 (Master Rigid family EPD in conformity with ISO 14025 / EN 15804)
Master Rigid A/Plant	3,31 (Master Rigid A/Plant EPD in conformity with ISO 14025 / EN 15804)



# Circularity

Minimum post-consumer recycled content	46%
Recyclability	Fully recyclable



## Fire safety

	Country	Standard	Class	The glass wool core of the tiles is tested and classified as
	Europe	EN 13501-1	A2-s1,d0	non-combustible according to EN ISO 1182.



# **Humidity Resistance**

ľ	Product		According to EN 13964:2014
	Standard	Class C, RH 95% and 30°C	
	Plant	Class A, RH 70% and 25°C	



### Visual appearance

White Frost, nearest NCS colour sample S 0500-N, 85% light reflectance. Gloss < 1.



#### Cleanability

Daily dusting and vacuum cleaning. Weekly wet wiping.



# Accessibility

The tiles are secured in the grid, but demountable. Minimum demounting depth according to installation diagrams.



#### Installation

Installed according to installation diagrams, installation guides and drawing aid. For information regarding minimum overall depth of system see quantity specification.



#### System weight

The weight of the system (including suspension grid and Extra Bass) should be approximately 3,5 kg/m<sup>2</sup>.



#### **Mechanical properties**

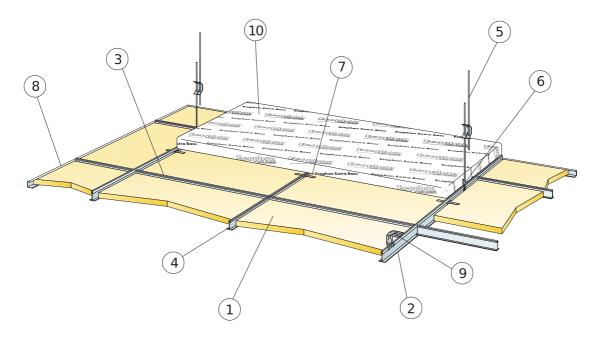
See table regarding the min- and max- load bearing capacities and functional demands.





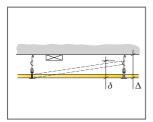
# CE

CE Ecophon ceiling systems are CE marked according to the European harmonized standard EN13964:2014. CE marked construction products are covered by a Declaration of Performance (DOP) which enables customers and users to easily compare performance of products available on the European market.



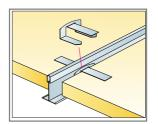
# ${}^{\textcircled{C}}\mathsf{Ecophon}\,\mathsf{Group}$

	Size, mm	
	600x600	1200x600
Master Rigid A	2,8/m²	1,4/m²
Connect T24 Main runner, installed at 1200 mm centres (max. distance from wall 600 mm, can be extended up to 1200 mm if no live load between Main runner and wall).	0,9m/m²	0,9m/m²
Connect T24 Cross tee, L=1200 mm, installed at 600 mm centres	1,7m/m²	1,7m/m²
Connect T24 Cross tee, L=600 mm	0,9m/m²	-
Connect Adjustable Hanger, installed at 1200 mm centres (max. distance from wall 600 mm)	0,7/m²	0,7/m²
Connect Hanger Clip (not to be used in swimming hall environments)	0,7/m²	0,7/m²
Connect Hold down clip A	2pcs/panel	2pcs/panel
Connect Channel trim, fixed at c300 mm (1200x1200, c200 mm)	as required	as required
For direct installation: Connect Direct bracket, installed at 1200 mm centres	0,7/m²	0,7/m²
0 Extra Bass (1200x600x50 mm)	0,7/m²	0,7/m²
$\Delta$ Min. overall depth of system: 100 mm	-	-
$\delta$ Min. demounting depth: 120 mm (tiles without Extra Bass above)	-	-
For luminaire integration in panels use Connect Bridging	-	-



QUANTITY SPECIFICATION (EXCL. WASTAGE)

See Quantity specification



 
 Size, mm
 Max live
 Min load bearing copacity (N)

 600x600
 50
 160

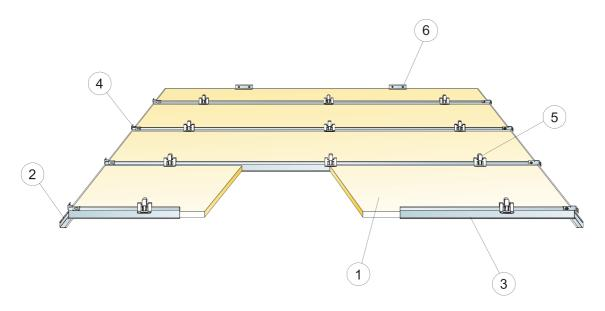
 1200x600
 50
 160

Connect Hold down clip A (patented)

Connect Demounting tool



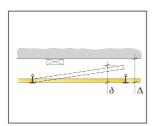
Live load/load bearing capacity



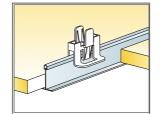
# © Ecophon Group

#### QUANTITY SPECIFICATION (EXCL. WASTAGE)

		Size, mm			
		1600x600	1800x600	2000×600	2400x600
1	Master Rigid A XL	1,05/m²	0,95/m²	0,85/m²	0,7/m²
2	Connect Angle trim, fixed at 200 mm centres	as required	as required	as required	as required
3	Connect T24 Corridor profile, installed at 600 mm centres	1,05/m²	0,95/m²	0,85/m²	0,7/m²
1	Connect Wall bracket for T-profiles	2 for every row of	corridor profile		
5	Connect Hygiene clip 20	3,15/m² (3/tile)	2,8/m² (3/tile)	2,5/m² (3/tile)	2,1/m² (3/tile)
ò	Connect Angle trim	as required	as required	as required	as required
	$\Delta$ Min. overall depth of system: 150 mm		-	-	-
	$\delta$ Min. demounting depth: 150 mm		-	-	-



See Quantity specification



Clip for keeping tiles in place



# Ecophon Master<sup>™</sup> Rigid E

Ecophon Master<sup>™</sup> Rigid E has a recessed visible grid and tegular edge to create a shadow effect ceiling, accentuating each tile and partially concealing the grid system. Secured by clips, each tile is fully demountable. Together with Ecophon Extra Bass optimal acoustics are achieved.



#### **SYSTEM RANGE**

Size, mm	600x600	1200x600	1200×1200
ExtraBass	•	•	•
Т24	•	•	•
Thickness (THK)	20	20	20
Inst. Diagr.	M317EB	M317EB	M317EB





Section of Master Rigid E system with Connect T24

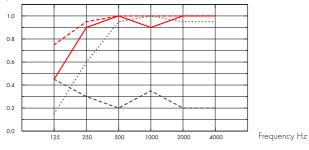


# Acoustic

#### **Sound Absorption:**

Test results according to EN ISO 354. Classification according to EN ISO 11654.

 $lpha_{
m p}$ , Practical sound absorption coefficient



- ···· Master Rigid E 20 mm, 60 mm o.d.s.
- Master Rigid E 20 mm, 200 mm o.d.s.
- --- Master Rigid E 20 mm + Extra Bass 50 mm, 200 mm o.d.s.
- --- Master Rigid E gamma 20 mm, 200 mm o.d.s.

	тнк	o.d.s. mm		$lpha_{p'}$ Pra	ctical sound	d absorption	coefficient		α	Sound absorption class
	mm	0.0.3. 1111	125 Hz	250 Hz	500 Hz	1000 Hz	2000 Hz	4000 Hz	₩.	Sound absorption class
-	20	60	0.15	0.60	0.95	1.00	0.95	0.95	0.90	A
-	20	200	0.45	0.90	1.00	0.90	1.00	1.00	1.00	A
+ Extra Bass	70	200	0.75	0.95	1.00	1.00	1.00	1.00	1.00	A
gamma	20	200	0.45	0.30	0.20	0.35	0.20	0.20	0.25	E



## **Indoor Air Quality**

Certificate / Label	Standard	Plant
Eurofins Indoor Air Comfort®	IAC	IAC Gold
French VOC	A	A+
Finnish M1	•	•



# **Environmental Footprint**

	Kg CO2 equiv/m²
Master Rigid E	3,27 (Master Rigid family EPD in conformity with ISO 14025 / EN 15804)
Master Rigid E/Plant	4,08 (Master Rigid E/Plant EPD in conformity with ISO 14025 / EN 15804)



# Circularity

Minimum post-consumer recycled content	45%
Recyclability	Fully recyclable



#### **Fire safety**

	Country	Standard	Class	The glass wool core of the tiles is tested and classified as
$\times$	Europe	EN 13501-1	A2-s1,d0	non-combustible according to EN ISO 1182.



#### **Humidity Resistance**

Product		According to EN 13964:2014
Standard	Class C, RH 95% and 30°C	-
Plant	Class A, RH 70% and 25°C	-



#### **Visual appearance**

White Frost, nearest NCS colour sample S 0500-N, 85% light reflectance. Gloss < 1.



#### **Cleanability**

Daily dusting and vacuum cleaning. Weekly wet wiping.



# Accessibility

The tiles are secured in the grid, but demountable. Minimum demounting depth according to installation diagrams.



### Installation

Installed according to installation diagrams, installation guides and drawing aid. For information regarding minimum overall depth of system see quantity specification.



#### System weight

The weight of the system (including suspension grid) should be approximately 5 kg/m<sup>2</sup>.



#### **Mechanical properties**

See table regarding the min- and max- load bearing capacities and functional demands.

ЗA



# **Impact Resistance**

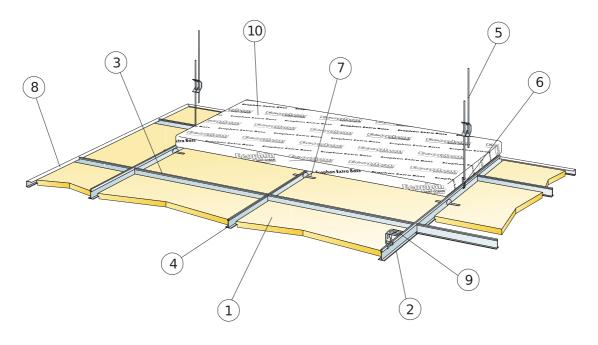
Tested and classified according to EN 13964 annex D.



#### CE

M317

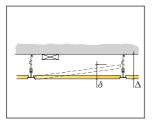
Ecophon ceiling systems are CE marked according to the European harmonized standard EN13964:2014. CE marked construction products are covered by a Declaration of Performance (DOP) which enables customers and users to easily compare performance of products available on the European market.



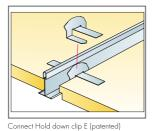
# © Ecophon Group

#### QUANTITY SPECIFICATION (EXCL. WASTAGE)

	Size, mm		
	600×600	1200x600	1200×1200
Master Rigid E	2,8/m²	1,4/m²	0,7/m²
Connect T24 Main runner, installed at 1200 mm centres (max. distance from wall 600 mm, can be extended up to 1200 mm if no li between Main runner and wall).	ive load 0,9m/m²	0,9m/m²	0,9m/m²
Connect T24 Cross tee, L=1200 mm, installed at 600 mm centres	1,7m/m²	1,7m/m²	0,9m/m²
Connect T24 Cross tee, L=600 mm	0,9m/m²		
Connect Adjustable Hanger, installed at 1200 mm centres (max. distance from wall 600 mm)	0,7/m²	0,7/m²	0,7/m²
Connect Hanger Clip (not to be used in swimming hall environments)	0,7/m²	0,7/m²	0,7/m²
′ Connect Hold down clip E	2pcs/panel	2pcs/panel	2pcs/panel
Connect Channel trim, fixed at c300 mm (1200x1200, c200 mm)	as required	as required	as required
Por direct installation: Connect Direct bracket, installed at 1200 mm centres	0,7/m²	0,7/m²	0,7/m²
0 Extra Bass (1200x600x50 mm)	0,7/m²	0,7/m²	0,7/m²
$\Delta$ Min. overall depth of system: 110 mm	-		
$\delta$ Min. demounting depth: 120 mm [tiles without Extra Bass above]		-	
For luminaire integration in panels use Connect Bridging			



See Quantity specification



Size, mm 600x600	Max live load (N) 50	Min load bearing capacity (N) 160
1200x600	50	160
1200x1200	50	160

(patented) Connect Demounting tool

Live load/load bearing capacity



# Ecophon Master<sup>™</sup> Rigid Dp

Ecophon Master™ Rigid Dp is a patented, semiconcealed grid system for use when a lockable, impact resistant system is required. Features a reinforced sandwich construction. For classrooms or other spaces that require good acoustics and speech intelligibility, and can also be demounted.



#### SYSTEM RANGE

	Size, mm	600x600	1200x600
<u> </u>		0000000	1200,000
0	ExtraBass	•	•
	T24	•	•
	Thickness (THK)	20	20
	Inst. Diagr.	M318EB, M319	M318EB, M319





Section of Master Rigid Dp system w Connect T24

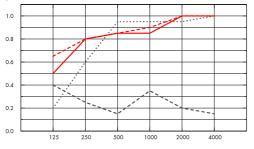


# 

# Sound Absorption:

Test results according to EN ISO 354. Classification according to EN ISO 11654.

 $lpha_{
m p}$ , Practical sound absorption coefficient



- ···· Master Rigid Dp 20 mm, 65 mm o.d.s.
- Master Rigid Dp 20 mm, 200 mm o.d.s.
- --- Master Rigid Dp 20 mm + Extra Bass 50 mm, 200 mm o.d.s.
- --- Master Rigid Dp gamma 20 mm, 200 mm o.d.s.

≝́M1>ື

THK		o.d.s. mm	${f lpha}_{ m p}$ , Practical sound absorption coefficient					$\alpha_{w}$	Sound absorption class	
	mm	0.0.3. 11111	125 Hz	250 Hz	500 Hz	1000 Hz	2000 Hz	4000 Hz	₩	Sound absorption class
-	20	65	0.20	0.60	0.95	0.95	0.95	1.00	0.90	А
-	20	200	0.50	0.80	0.85	0.85	1.00	1.00	0.90	А
+ Extra Bass	70	200	0.65	0.80	0.85	0.90	1.00	1.00	0.90	A
gamma	20	200	0.40	0.25	0.15	0.35	0.20	0.15	0.20	E

Frequency Hz



# **Indoor Air Quality**

Certificate / Label	Standard	Plant	SOOR AND CONTROL
Eurofins Indoor Air Comfort®	IAC	IAC Gold	RATIFIED PRODUCT
French VOC	А	A+	
Finnish M1	•	•	



### **Environmental Footprint**

	Kg CO2 equiv/m²
Master Rigid Dp	4,95 (Master Rigid family EPD in conformity with ISO 14025 / EN 15804)
Master Rigid Dp/Plant	4,58 (Master Rigid Dp/Plant EPD in conformity with ISO 14025 / EN 15804)
Extra Bass	1,62 (Extra Bass EPD in conformity with ISO 14025 / EN 15804)



# Circularity

Minimum post-consumer recycled content	55%
Recyclability	Fully recyclable



#### **Fire safety**

		·		
	Country	Standard	Class	The glass wool core of the tiles is tested and classified as non-combustible according to EN ISO 1182.
$\times$	Europe	EN 13501-1	A2-s1,d0	



#### **Humidity Resistance**

	•				
Product		According to EN 13964:2014			
Standard	Class C, RH 95% and 30°C	-			
Plant	Class A, RH 70% and 25°C	-			



#### **Visual appearance**

White Frost, nearest NCS colour sample S 0500-N, 85% light reflectance. Gloss < 1.



#### **Cleanability**

Daily dusting and vacuum cleaning. Weekly wet wiping.



# Accessibility

The tiles are secured in the grid, but demountable. Minimum demounting depth according to installation diagrams.



### Installation

Installed according to installation diagrams, installation guides and drawing aid. For information regarding minimum overall depth of system see quantity specification.



#### System weight

The weight of the system (including suspension grid and Extra Bass) should be approximately 4 kg/m<sup>2</sup>.



#### **Mechanical properties**

See table regarding the min- and max- load bearing capacities and functional demands.



# **Impact Resistance**

ЗA

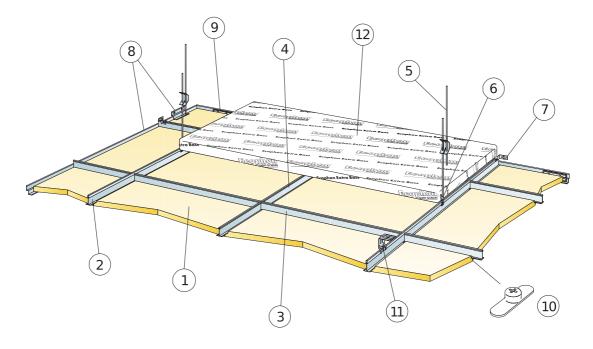
Tested and classified according to EN 13964 annex D.



# CE

M318

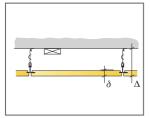
Ecophon ceiling systems are CE marked according to the European harmonized standard EN13964:2014. CE marked construction products are covered by a Declaration of Performance (DOP) which enables customers and users to easily compare performance of products available on the European market.



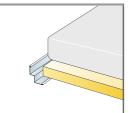
# © Ecophon Group

#### QUANTITY SPECIFICATION (EXCL. WASTAGE)

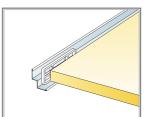
	Size, mm	
	600x600	1200×600
1 Master Rigid Dp	2,8/m²	1,4/m²
2 Connect T24 Main runner, installed at 1200 mm centres (max. distance from wall 600 mm, can be extended up to 1200 mm if no live load between Main runner and wall).	0,9m/m²	0,9m/m²
3 Connect T24 Cross tee, L=1200 mm, installed at 600 mm centres	1,7m/m²	1,7m/m²
4 Connect T24 Cross tee, L=600 mm	0,9m/m²	
5 Connect Adjustable Hanger, installed at 1200 mm centres (max. distance from wall 600 mm)	0,7/m²	0,7/m²
6 Connect Hanger Clip (not to be used in swimming hall environments)	0,7/m²	0,7/m²
7 Connect Wall bracket for T-profiles(For every suspended row of main runner and every second row of cross tee)	as required	as required
8 Connect Shadow-line trim, fixed at 300 mm centres	as required	as required
9 Connect Wall spacer 5	1/cut tile with one bearing edge	2/cut tile with one bearing edge
10 Connect Panel lock Dp	1/panel	2/panel
11 For direct installation: Connect Direct bracket, installed at 1200 mm centres	0,7/m²	0,7/m²
12 Extra Bass (1200x600x50 mm)	0,7/m²	0,7/m²
$\Delta$ Min. overall depth of system: 115 mm		
$\delta$ Min. demounting depth: 20 mm (tiles without Extra Bass above)		
For luminaire integration in panels use Connect Bridging	-	




See Quantity specification



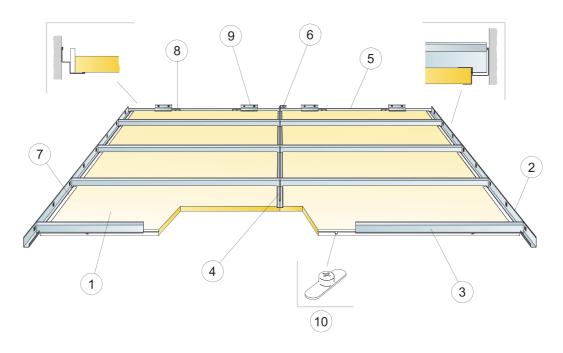
Wall connection with Connect Shadow-line trim



Connect Wall spacer 5 for locking of the perimeter tile

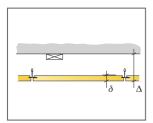


Live load/load bearing capacity

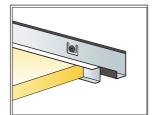


#### QUANTITY SPECIFICATION (EXCL. WASTAGE)

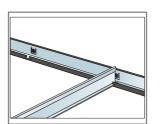
		Size, mm	Size, mm		
		600x600	1200×600		
1	Master Rigid Dp	2,8/m²	1,4/m²		
2	Connect Modular Wall trim	as required	as required		
3	Connect T24 Corridor profile	as required	as required		
4	Connect T24 Cross tee, L=600 mm	0,9m/m²			
5	Connect Shadow-line trim, fixed at 300 mm centres	as required	as required		
5	Connect Wall bracket for T-profiles	2 /row of cross tee			
7	Connect Cover trim Dp/Dg	as required	as required		
3	Connect Wall spacer 5	1/cut tile with one bearing edge	2/cut tile with one bearing edge		
7	Connect Shadow-line trim	as required	as required		
10	Connect Panel lock Dp	1/panel	2/panel		
	$\Delta$ Min. overall depth of system: 115 mm	-			
	$\delta$ Min, demounting depth: 20 mm	-			
	For luminaire integration in panels use Connect Bridging				



See Quantity specification



Tile and Connect Cover trim Dp/Dg



Corridor profile positioned by Modular wall trim



© Ecophon Group

Live load/load bearing capacity see M334