
Ecophon Advantage™ A

Ecophon AdvantageTM A has an exposed grid system with each tile individually demountable for easy access to soffit above. For applications requiring an easy-install suspended ceiling to meet the essential functional demands.



SYSTEM RANGE



Size, mm		
	600x600	1200x600
Connect T15	•	•
Connect T24	•	•
Thickness (THK)	15	15
Inst. Diagr.	M119, M271	M119


© Ecophon Group , Created: 2021-03-15







Advantage A tile



Section of Advantage A system with



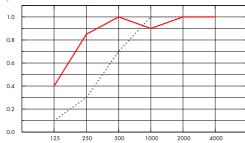
Advantage A system with Connect T24



Sound Absorption:

Test results according to EN ISO 354. Classification according to EN ISO 11654, and the single value ratings for Noise Reduction Coefficient, NRC and Sound Absorption Average, SAA according to ASTM C 423.

 $lpha_{\scriptscriptstyle D}$, Practical sound absorption coefficient



Frequency Hz

- ···· Advantage A 15 mm, 50 mm o.d.s.
- Advantage A 15 mm, 200 mm o.d.s.

THK o.d.s. mm	o d s mm		$lpha_{p'}$ Pr	actical sound	d absorption c	oefficient		$\alpha_{\scriptscriptstyle{W}}$	Sound absorption class
	0.0.3. 111111	125 Hz	250 Hz	500 Hz	1000 Hz	2000 Hz	4000 Hz	o. _₩	Sound absorption class
15	50	0.10	0.30	0.70	1.00	1.00	1.00	0.60	С
15	200	0.40	0.85	1.00	0.90	1.00	1.00	1.00	А

THK mm	o.d.s. mm	NRC	SAA
15	50	0.80	0.80
15	400	0.85	0.87



Indoor Air Quality

		Other formats
Eurofins Indoor Air Comfort®	IAC Gold	IAC
French VOC	A+	А
Finnish M1		•









Environmental Footprint

Kg CO2 equiv/m²: 2,53 From family EPD in conformity with ISO 14025 / EN 15804



Circularity

Minimum post-consumer recycled content	50%
Recyclability	Fully recyclable

© Ecophon Group , Created: 2021-03-15



Class C, relative humidity 95% and 30°C, according to EN 13964:2014



Visual appearance

White 500. Nearest NCS colour code; NCS S 0500-N. 83 % light reflectance. (The tiles need to be installed in accordance with the arrows on the back of the tile in order to get optimal visual appearance).



Cleanability

Weekly dusting and vacuum cleaning.



Accessibility

The tiles are easily demountable. Minimum demounting depth according to installation diagrams.



Installation

Installed according to installation diagrams, installation guides and drawing aid. (The tiles to be installed according to the arrows on the back of the tile.)



System weight

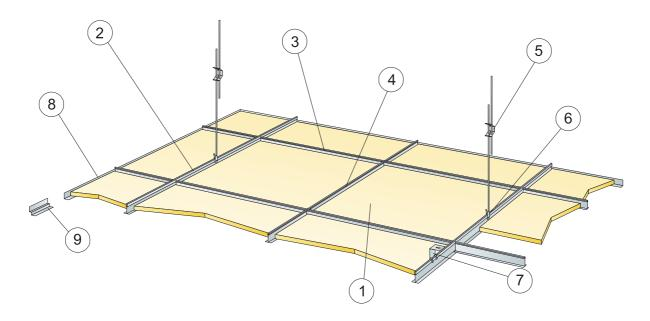
The weight of the system (including suspension grid) should be approximately $2.5\ kg/m^2$.



Mechanical properties

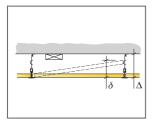
See table about Max live load and Min load bearing capacity and Functional demands, Mechanical properties at www.ecophon.com.

© Ecophon Group , Created: 2021-03-15

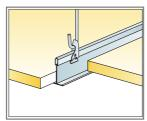


QUANTITY SPECIFICATION (EXCL. WASTAGE)

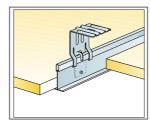
	Size, mm	
	600×600	1200×600
1 Advantage A	2,8/m²	1,4/m²
Connect T24 or T15 Main runner, installed at 1200 mm centres (max. distance from wall 600 mm, can be extended up to 1200 mm if no live runner and wall).	e load between Main0,9m/m²	0,9m/m²
3 Connect T24 or T15 Cross tee, L=1200 mm, installed at 600 mm centres	1,7m/m²	1,7m/m²
4 Connect T24 or T15 Cross tee, L=600 mm	0,9m/m²	-
5 Connect Adjustable Hanger, installed at 1 200 mm centres (max. distance from wall 600 mm)	0,7/m²	0,7/m²
Connect Hanger Clip (not to be used in swimming hall environments)	0,7/m²	0,7/m²
For direct installation: Connect Direct Bracket, installed at 1200 mm centres	0,7/m²	0,7/m²
3 Connect Angle Trim, fixed at 300 mm centres	as required	as required
Connect Shadow-line Trim, fixed at 300 mm centres	as required	as required
Δ Min. overall depth of system, with adjustable hanger: 100 mm, with direct bracket: 50 mm		-
δ Min. demounting depth: 120 mm (130 mm with 1200x1200)		-
For luminaire integration in panels use Connect Bridging		







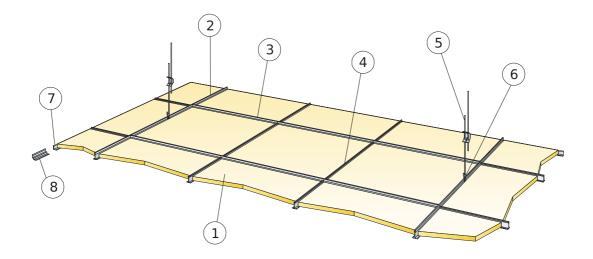
Suspension with adjustable hanger and clip



Suspension with direct bracket

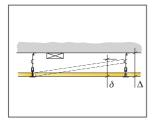
Size, mm 600x600	Max live load (N) 50	Min load bearing capacity (N) 160
1200x600	50	160

Live load/load bearing capacity

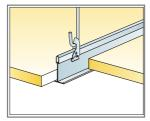


QUANTITY SPECIFICATION (EXCL. WASTAGE)

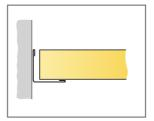
	Size, mm
	600×600
1 Advantage A	2,8/m²
2 Connect T24 Main runner, installed at 1800 mm centres (max. distance from wall 600 mm, can be extended up to 1200 mm if no live load between Main runner and wall).	0,56m/m²
3 Connect T24 Cross tee, L=1800 mm	1,7m/m²
4 Connect T24 Cross tee, L=600 mm	1,1m/m ²
5 Connect Adjustable hanger, installed at 1 200 mm centres (max. distance from wall 600 mm)	0,46/m²
5 Connect Hanger clip	0,46/m²
7 Connect Angle trim, fixed at 300 mm centres	as required
8 Alt. Connect Shadow-line Trim, fixed c300	as required
Δ Min. overall depth of system, with adjustable hanger: 100 mm, with direct bracket: 50 mm	-
δ Min. demounting depth: 120 mm	



See Quantity specification



Suspension with adjustable hanger and clip




Straight cut, panel resting on wall trim

Size, mm	Max live load (N)	Min load bearing capacity (N)
600x600	20	160
	- "	

Live load/load bearing capacity

Ecophon Advantage™ E

Ecophon Advantage™ E has a recessed visible grid and a tegular edge design, creating a ceiling with a shadow effect to accentuate each tile and partially conceal the grid system. For applications requiring an easy-install suspended ceiling and meets essential functional demands.



SYSTEM RANGE



Size, mm		
	600x600	1200x600
Connect T15	•	•
Connect T24	•	•
Thickness (THK)	15	15
Inst. Diagr.	M122, M272	M122







Section of Advantage E system with Connect T24



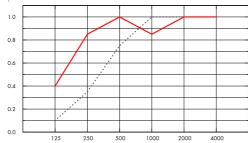
Advantage E system with Connect T24



Sound Absorption:

Test results according to EN ISO 354. Classification according to EN ISO 11654, and the single value ratings for Noise Reduction Coefficient, NRC and Sound Absorption Average, SAA according to ASTM C 423.

 $lpha_{\scriptscriptstyle D}$, Practical sound absorption coefficient



Frequency Hz

- ···· Advantage E 15 mm, 60 mm o.d.s.
- Advantage E 15 mm, 200 mm o.d.s.

THK	THK o.d.s. mm	$lpha_{ m pr}$ Practical sound absorption coefficient					$\alpha_{\scriptscriptstyle{ ext{W}}}$	Sound absorption class	
mm		125 Hz	250 Hz	500 Hz	1000 Hz	2000 Hz	4000 Hz	o. _w	Sound absorption class
15	60	0.10	0.35	0.75	1.00	1.00	1.00	0.65	С
15	200	0.40	0.85	1.00	0.85	1.00	1.00	0.95	А

THK mm	o.d.s. mm	NRC	SAA
15	60	0.85	0.83
15	400	0.85	0.86



Indoor Air Quality

Certificate / Label			
Eurofins Indoor Air Comfort®	IAC Gold	IAC	
French VOC	A+	А	
Finnish M1		•	









Environmental Footprint

Kg CO2 equiv/m²: 2,53 From family EPD in conformity with ISO 14025 / EN 15804



Circularity

Minimum post-consumer recycled content	50%
Recyclability	Fully recyclable



Class C, relative humidity 95% and 30°C, according to EN 13964:2014



Visual appearance

White 500. Nearest NCS colour code; NCS S 0500-N. 83 % light reflectance. (The tiles need to be installed in accordance with the arrows on the back of the tile in order to get optimal visual appearance).



Cleanability

Weekly dusting and vacuum cleaning.



Accessibility

The tiles are easily demountable. Minimum demounting depth according to installation diagrams.



Installation

Installed according to installation diagrams, installation guides and drawing aid. (The tiles to be installed according to the arrows on the back of the tile.)



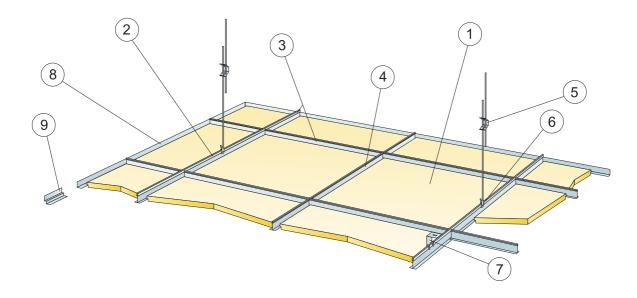
System weight

The weight of the system (including suspension grid) should be approximately $2.5\ kg/m^2$.



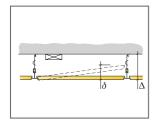
Mechanical properties

See table about Max live load and Min load bearing capacity and Functional demands, Mechanical properties at www.ecophon.com.

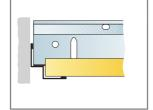


QUANTITY SPECIFICATION (EXCL. WASTAGE)

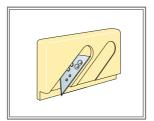
	Size, mm	Size, mm	
	600x600	1200×600	
1 Advantage E	2,8/m²	1,4/m²	
2 Connect T24 or T15 Main runner, installed at 1200 mm centres (max. distance from wall 600 mm, can be extended up to 1200 mm if no live to runner and wall).	oad between Main0,9m/m²	0,9m/m²	
3 Connect T24 or T15 Cross tee, L=1200 mm, installed at 600 mm centres	1,7m/m²	1,7m/m²	
4 Connect T24 or T15 Cross tee, L=600 mm	0,9m/m²	-	
5 Connect Adjustable Hanger, installed at 1200 mm centres (max. distance from wall 600 mm)	0,7/m²	0,7/m²	
5 Connect Hanger Clip (not to be used in swimming hall environments)	0,7/m²	0,7/m²	
7 For direct installation: Connect Direct Bracket, installed at 1200 mm centres	0,7/m²	0,7/m²	
3 Connect Angle Trim, fixed at 300 mm centres	as required	as required	
P Connect Shadow-line Trim, fixed at 300 mm centres	as required	as required	
Δ Min. overall depth of system, with adjustable hanger: 110 mm, with direct bracket: 60 mm		-	
δ Min. demounting depth: T15: 110 mm, T24: 90 mm		-	
For luminaire integration in panels use Connect Bridging			







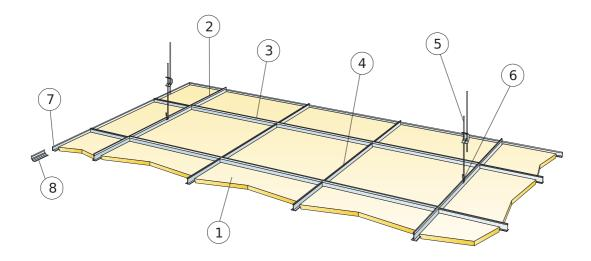
Straight cut, panel resting on shadow-line trim.



Cutting tool E

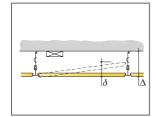
Size, mm	Max live load (N)	Min load bearing capacity (N)
600x600	50	160
1200x600	50	160

Live load/load bearing capacity

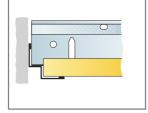


QUANTITY SPECIFICATION (EXCL. WASTAGE)

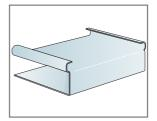
	Size, mm	
	600×600	
Advantage E	2,8/m²	
2 Connect T24 Main runner, installed at 1800 mm centres (max. distance from wall 600 mm, can be extended up to 1200 mm if no live load between Main runner and wall).	0,56m/m²	
3 Connect T24 Cross fee, L=1800 mm	1,7m/m²	
4 Connect T24 Cross fee, L=600 mm	1,1m/m ²	
5 Connect Adjustable hanger, installed at 1 200 mm centres (max. distance from wall 600 mm)	0,46/m²	
o Connect Hanger clip	0,46/m²	
⁷ Connect Angle trim, fixed at 300 mm centres	as required	
3 Alt. Connect Shadow-line Trim, fixed c300	as required	
Δ Min. overall depth of system, with adjustable hanger: 100 mm, with direct bracket: 50 mm	-	
δ Min. demounting depth: 120 mm	-	
For luminaire integration in panels use Connect Bridging		



See Quantity specification



Straight cut, panel resting on shadow-line trim.



Connect E-plug


	Max live load (N)	Min load bearing capacity (N)
500x600	20	160

Live load/load bearing capacity

© Ecophon Group

Ecophon Advantage™ A

Ecophon AdvantageTM A has an exposed grid system with each tile individually demountable for easy access to soffit above. For applications requiring an easy-install suspended ceiling to meet the essential functional demands.



SYSTEM RANGE




Size, mm		
	600x600	1200x600
Connect T15	•	•
Connect T24	•	•
Thickness (THK)	15	15
Inst. Diagr.	M271, M119	M119







Advantage A tile



Section of Advantage A system with



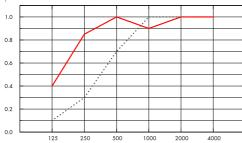
Advantage A system with Connect T24



Sound Absorption:

Test results according to EN ISO 354. Classification according to EN ISO 11654, and the single value ratings for Noise Reduction Coefficient, NRC and Sound Absorption Average, SAA according to ASTM C 423.

 $lpha_{\scriptscriptstyle D}$, Practical sound absorption coefficient



Frequency Hz

- ···· Advantage A 15 mm, 50 mm o.d.s.
- Advantage A 15 mm, 200 mm o.d.s.

THK	o.d.s. mm		α _p , Pr	actical sound	d absorption c	oefficient		α	Sound absorption class
mm	0.0.3. 111111	125 Hz	250 Hz	500 Hz	1000 Hz	2000 Hz	4000 Hz	$\alpha_{\scriptscriptstyle{W}}$	
15	50	0.10	0.30	0.70	1.00	1.00	1.00	0.60	С
15	200	0.40	0.85	1.00	0.90	1.00	1.00	1.00	А

THK mm	o.d.s. mm	NRC	SAA
15	50	0.80	0.80
15	400	0.85	0.87



Indoor Air Quality

Certificate / Label	
Eurofins Indoor Air Comfort®	IAC
French VOC	А
Finnish M1	•









Environmental Footprint

Kg CO₂ equiv/m²

Advantage

2,53 (Advantage family EPD in conformity with ISO 14025 / EN 15804)



Circularity

Minimum post-consumer recycled content	48%
Recyclability	Fully recyclable



Class C, relative humidity 95% and 30°C, according to EN 13964:2014



Visual appearance

White 500. Nearest NCS colour code; NCS S 0500-N. 83 % light reflectance. (The tiles need to be installed in accordance with the arrows on the back of the tile in order to get optimal visual appearance).



Cleanability

Weekly dusting and vacuum cleaning.



Accessibility

The tiles are easily demountable. Minimum demounting depth according to installation diagrams.



Installation

Installed according to installation diagrams, installation guides and drawing aid. (The tiles to be installed according to the arrows on the back of the tile.)



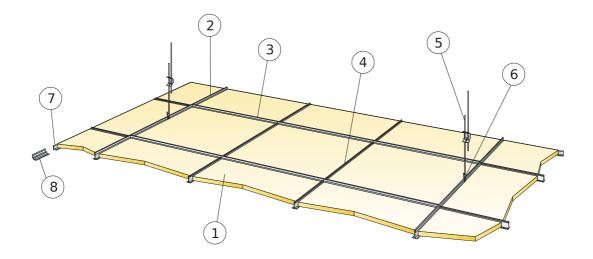
System weight

The weight of the system (including suspension grid) should be approximately $2.5\ kg/m^2$.



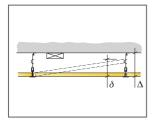
Mechanical properties

See table about Max live load and Min load bearing capacity and Functional demands, Mechanical properties at www.ecophon.com.

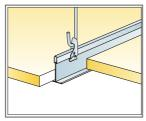


QUANTITY SPECIFICATION (EXCL. WASTAGE)

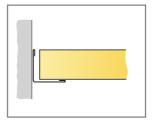
Size, mm
600x600
2,8/m²
0,56m/m²
1,7m/m²
1,1m/m²
0,46/m²
0,46/m²
as required
as required
-
-



See Quantity specification



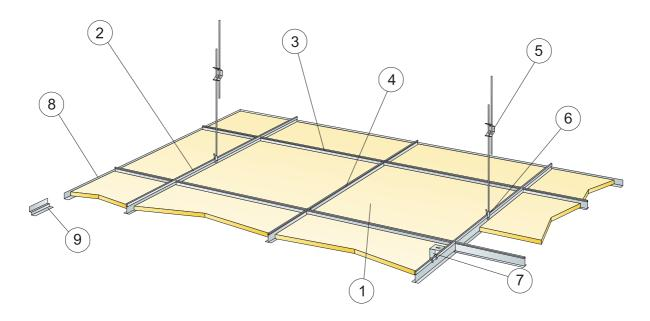
Suspension with adjustable hanger and clip



Straight cut, panel resting on wall trim

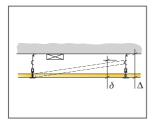
Size, mm	Max live load (N)	Min load bearing capacity (N)
600x600	20	160

Live load/load bearing capacity

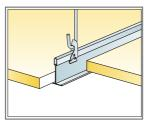


QUANTITY SPECIFICATION (EXCL. WASTAGE)

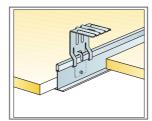
	Size, mm	
	600×600	1200×600
Advantage A	2,8/m²	1,4/m²
2 Connect T24 or T15 Main runner, installed at 1200 mm centres (max. distance from wall 600 mm, can be extended up to 1200 mm if no live runner and wall).	load between MainO,9m/m²	0,9m/m²
3 Connect T24 or T15 Cross tee, L=1200 mm, installed at 600 mm centres	1,7m/m²	1,7m/m²
4 Connect T24 or T15 Cross tee, L=600 mm	0,9m/m²	-
5 Connect Adjustable Hanger, installed at 1200 mm centres (max. distance from wall 600 mm)	0,7/m²	0,7/m²
5 Connect Hanger Clip (not to be used in swimming hall environments)	0,7/m²	0,7/m²
7 For direct installation: Connect Direct Bracket, installed at 1 200 mm centres	0,7/m²	0,7/m²
3 Connect Angle Trim, fixed at 300 mm centres	as required	as required
Connect Shadow-line Trim, fixed at 300 mm centres	as required	as required
Δ Min. overall depth of system, with adjustable hanger: 100 mm, with direct bracket: 50 mm		-
δ Min. demounting depth: 120 mm (130 mm with 1200x1200)		-
For luminaire integration in panels use Connect Bridging		



See Quantity specification



Suspension with adjustable hanger and clip




Suspension with direct bracket

Size, mm 600x600	Max live load (N) 50	Min load bearing capacity (N) 160
1200x600	50	160

Live load/load bearing capacity

Ecophon Advantage™ E

Ecophon Advantage™ E has a recessed visible grid and a tegular edge design, creating a ceiling with a shadow effect to accentuate each tile and partially conceal the grid system. For applications requiring an easy-install suspended ceiling and meets essential functional demands.



SYSTEM RANGE



Size, mm		
	600x600	1200x600
Connect T15	•	•
Connect T24	•	•
Thickness (THK)	15	15
Inst. Diagr.	M272, M122	M122







Section of Advantage E system with Connect T24



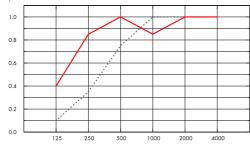
Advantage E system with Connect T24



Sound Absorption:

Test results according to EN ISO 354. Classification according to EN ISO 11654, and the single value ratings for Noise Reduction Coefficient, NRC and Sound Absorption Average, SAA according to ASTM C 423.

$lpha_{\scriptscriptstyle D}$, Practical sound absorption coefficient



Frequency Hz

- ···· Advantage E 15 mm, 60 mm o.d.s.
- Advantage E 15 mm, 200 mm o.d.s.

THK	o.d.s. mm		$lpha_{p'}$ Pr	actical sound	d absorption c	oefficient		$\alpha_{_{\!\scriptscriptstyle{ m W}}}$	Sound absorption class
mm	0.0.3. 111111	125 Hz	250 Hz	500 Hz	1000 Hz	2000 Hz	4000 Hz	₩.	Sound absorption class
15	60	0.10	0.35	0.75	1.00	1.00	1.00	0.65	С
15	200	0.40	0.85	1.00	0.85	1.00	1.00	0.95	А

THK mm	o.d.s. mm	NRC	SAA
15	60	0.85	0.83
15	400	0.85	0.86



Indoor Air Quality

Certificate / Label	
Eurofins Indoor Air Comfort®	IAC
French VOC	А
Finnish M1	•









Environmental Footprint

Kg CO₂ equiv/m²

Advantage

2,53 (Advantage family EPD in conformity with ISO 14025 / EN 15804)



Circularity

Minimum post-consumer recycled content	47%
Recyclability	Fully recyclable



Class C, relative humidity 95% and 30°C, according to EN 13964:2014



Visual appearance

White 500. Nearest NCS colour code; NCS S 0500-N. 83 % light reflectance. (The tiles need to be installed in accordance with the arrows on the back of the tile in order to get optimal visual appearance).



Cleanability

Weekly dusting and vacuum cleaning.



Accessibility

The tiles are easily demountable. Minimum demounting depth according to installation diagrams.



Installation

Installed according to installation diagrams, installation guides and drawing aid. (The tiles to be installed according to the arrows on the back of the tile.)



System weight

The weight of the system (including suspension grid) should be approximately $2.5\ kg/m^2$.



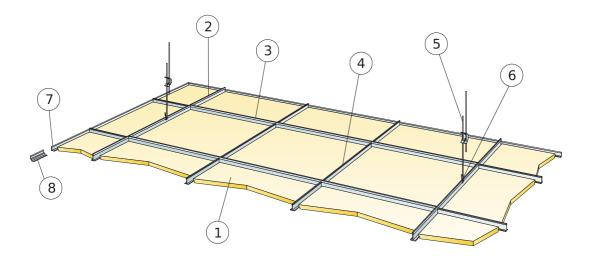
Mechanical properties

See table about Max live load and Min load bearing capacity and Functional demands, Mechanical properties at www.ecophon.com.



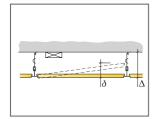
CE

Ecophon ceiling systems are CE marked according to the European harmonized standard EN13964:2014. CE marked construction products are covered by a Declaration of Performance (DOP) which enables customers and users to easily compare performance of products available on the European market.

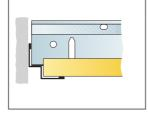


QUANTITY SPECIFICATION (EXCL. WASTAGE)

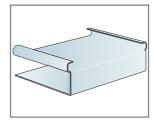
	Size, mm
	600×600
Advantage E	2,8/m²
2 Connect T24 Main runner, installed at 1800 mm centres (max. distance from wall 600 mm, can be extended up to 1200 mm if no live load between Main runner and wall).	0,56m/m²
3 Connect T24 Cross tee, L=1800 mm	1,7m/m²
Connect T24 Cross fee, L=600 mm	1,1m/m ²
Connect Adjustable hanger, installed at 1200 mm centres (max. distance from wall 600 mm)	0,46/m²
Connect Hanger clip	0,46/m²
Connect Angle trim, fixed at 300 mm centres	as required
Alt. Connect Shadow-line Trim, fixed c300	as required
Δ Min. overall depth of system, with adjustable hanger: 100 mm, with direct bracket: 50 mm	-
δ Min. demounting depth: 120 mm	-
For luminaire integration in panels use Connect Bridging	




See Quantity specification



Straight cut, panel resting on shadow-line trim.

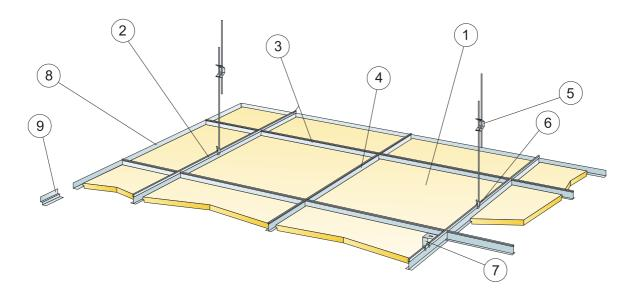


Connect E-plug



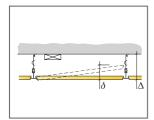
Live load/load bearing capacity

© Ecophon Group

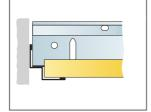


QUANTITY SPECIFICATION (EXCL. WASTAGE)

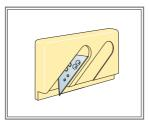
	Size, mm	
	600×600	1200×600
1 Advantage E	2,8/m²	1,4/m²
2 Connect T24 or T15 Main runner, installed at 1200 mm centres (max. distance from wall 600 mm, can be extended up to 1200 mm if no l runner and wall).	live load between Main0,9m/m²	0,9m/m²
3 Connect T24 or T15 Cross tee, L=1200 mm, installed at 600 mm centres	1,7m/m²	1,7m/m²
4 Connect T24 or T15 Cross tee, L=600 mm	0,9m/m²	-
5 Connect Adjustable Hanger, installed at 1200 mm centres (max. distance from wall 600 mm)	0,7/m²	0,7/m²
5 Connect Hanger Clip (not to be used in swimming hall environments)	0,7/m²	0,7/m²
7 For direct installation: Connect Direct Bracket, installed at 1 200 mm centres	0,7/m²	0,7/m²
3 Connect Angle Trim, fixed at 300 mm centres	as required	as required
Connect Shadow-line Trim, fixed at 300 mm centres	as required	as required
Δ Min. overall depth of system, with adjustable hanger: 110 mm, with direct bracket: 60 mm		-
δ Min. demounting depth: T15: 110 mm, T24: 90 mm		-
For luminaire integration in panels use Connect Bridging		







Straight cut, panel resting on shadow-line trim.



Cutting tool E

	load (N)	Min load bearing capacity (N)
600x600	50	160
1200x600	50	160

Live load/load bearing capacity